
# always





### **About Always**

Named Always because there is always a place for this chair. This chair offers positive back support with a comfortable enclosed feeling. Always has been designed with an organic form that complements any interior and looks great from every angle.

### Compliance

- SCS Indoor Advantage™ Gold Certificate
- FSC®certified products available upon request
- naughtone is FISP and ISO14001 certified
- Our chairs are designed to meet or exceed all EN performance requirements per BS EN 16139:2013
- Health Product Declaration (HPD) reports available

### Sizes All dimensions quoted are rounded to the nearest 5mm or nearest 1/2 inch



Always Chair on 4 Leg Base W 625 **D** 595 **H** 780 **Seat** 470 W 24.5 D 23.5 H 30.5 Seat 18

Always Chair on Sled Base

W 625 D 595 H 780 Seat 470 W 24.5 D 23.5 H 30.5 Seat 18



Always Chair on Cantilever Base W 625 D 610 H 780 Seat 470 W 24.5 D 24 H 30.5 Seat 18



Always Chair on Wooden Base W 625 D 595 H 780 Seat 470 W 24.5 D 23.5 H 30.5 Seat 18



ALCHSST4
Always Counter Height Stool
on 4 Leg Base

W 630 D 600 H 965 Seat 655 W 25 D 23.5 H 38 Seat 26



ALBSST4
Always Barstool
on 4 Leg Base W 630 D 600 H 1065 Seat 755 W 25 D 23.5 H 42 Seat 30

#### **Base Finishes**





Steel 4 Leg Base RAL Powder Coated

Solid Oak / Walnut Base



Sled Base White / Black / Chrome



White / Black / Chrome



Cantilever RAL Powder Coated

### **Other Options**



Two Tone Shell / Seatpad

NaughtOne RAL Colours











# always

4 Star / 5 Star





### **About Always**

Named Always because there is always a place for this chair. This chair offers positive back support with a comfortable enclosed feeling. Always has been designed with an organic form that complements any interior and looks great from every angle.

### Compliance

- SCS Indoor Advantage™ Gold Certificate
- naughtone is FSC® certified
- naughtone is **FISP** and **ISO14001** certified
- Our chairs are designed to meet or exceed all EN performance requirements per BS EN 16139:2013
- Health Product Declaration (HPD) reports available

### Sizes All dimensions quoted are rounded to the nearest 5mm or nearest 1/2 inch



W 625 D 595 H 780 Seat 470 W 24.5 D 23.5 H 30.5 Seat 18



W 635 D 595 H 780 Seat 470 W 25 D 23.5 H 30.5 Seat 18

### **Base Finishes**







4 Star Base White / Black 4 Star Base RAL Powder Coated







5 Star Base RAL Powder Coated

### **Other Options**

5 Star Base White / Black Standard









1 Always Chair 4 Leg 2 Ali Cafe Table

Always Chair designed by naughtone 2013





1 Always Chair 4 Star Always Chair 4 Star



1 Ali Coffee Table 2 Always Chair 4 Star 3 Fold Table Always Chair designed by naughtone 201



1 Always Chair Wooden Base 2 Dalby Cafe Table Always Chair designed by naughtone 2013



Always Chair Sled Base

Always Chair designed by naughtone 2013




Always Chair Wooden Base 2 Trace Coffee Table 3 Bounce Chair 4 Ped Table Always Chair designed by naughtone



1 Always Chair 4 Leg

Always Chair 4 Leg



### **Always** Chair Technical Specifications

### **Testing**

Our chairs are designed to meet or exceed all EN performance requirements per **EN16139:2013**, which includes the following tests:

- Seat and back static load test
- Seat front edge static load test
- Vertical static load on back
- Foot rest and leg rest static load test
- Arm sideways static load test
- Arm downwards static load test
- Vertical upwards static load on arm rests

- Seat and back durability test
- Seat front edge durability test
- Leg forward static load test
- Leg sideways static load test
- Seat impact test
- Back impact test
- Arm impact test

### **Structural Testing Certifications**

#### **ALCHBWD**

Always chair with wooden base BS EN 16139:2013, Level 2 Static load 200kg

#### **ALCHBST4**

Always chair with 4 steel leg base BS EN 16139,2013, Level 1 Static load 160kg

#### **ALCHBSL**

Always chair with sled base BS EN 16139,2013, Level 1 Static load 160kg ANSI/BIFMA X5.4 – 2012 Static load 300 lb

#### **ALCHBCL**

Always chair with cantilever base BS EN 16139:2013, Level 1 Static load 160kg

### **ALCHB4S**

Always chair with 4 star base BS EN 16139:2013, Level 2 Static load 200kg

#### **ALCHB5S**

Always chair with 5 star base and lift BS EN 16139,2013, Level 2 Static load 200kg

#### **ALWBSST4**

Always barstool with 4 leg base BS EN 16139,2013, Level 1 Static load 160kg

### Servicing

**Flammability** 

following standards:

British standard 5852:2006 Part 2

Italian standards

**UNI 9175-CLASS 1.IM** 

of the covering fabric

made by the customer, details of the flammability rating of specific fabrics can be found on supplier's websites listed below.

www.camirafabrics.com www.butefabrics.com

www.ultrafabricsllc.com

www.crestleather.com

www.kvadrat.dk

www.panaz.com

www.maharam.com

www.vescom.com

The flammability standard

is dependent on the choice

The cold cure foam material

has been tested to meet the

California Technical Bulletin

If a component is damaged and needs replacing then please email our team with an image of the damaged part and reference your order number, we will be happy to facilitate any replacements.

### Warranty

naughtone offers a 10 Year warranty across all products. Details on the terms and conditions of naughtones warranty can be found at naughtone.com/warranty

### **Always** Chair Technical Specifications





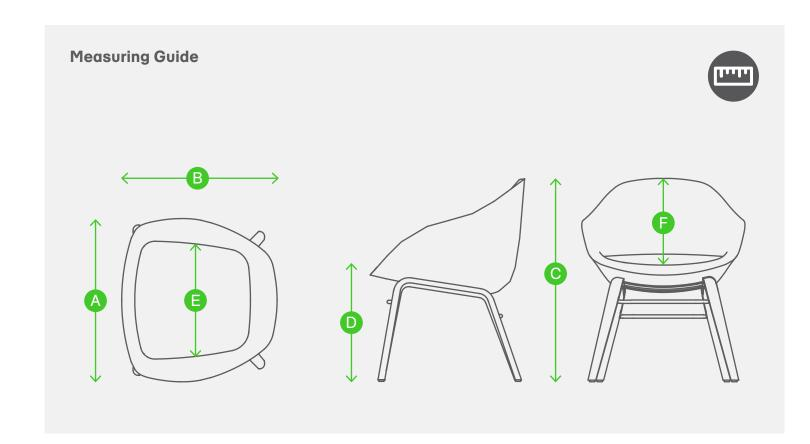








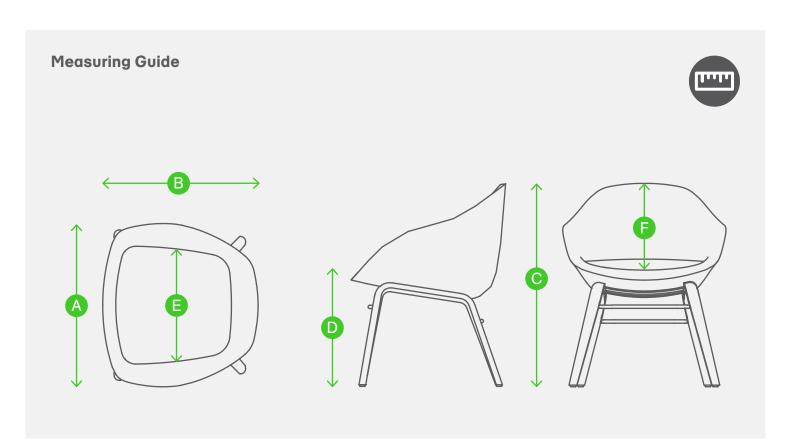
Product Code and Description All dimensions quoted are rounded to the nearest 5mm or nearest 1/2 inch	A Overall Width	B Overall Depth	C Overall Height	D Seat Height	E Seat Width	F Height from Seat to Top	G Weight
ALCHBST4 Always Chair on 4 Leg Base	625 mm	595 mm	780 mm	470 mm	415 mm	355 mm	10.3 kg
	24.5 in	23.5 in	30.5 in	18 in	16.5 in	14 in	22.70 lbs
ALCHBSL Always Chair on Sled base	625 mm 24.5 in	595mm 23.5 in	780mm 30.5 in	470mm 18 in	415 mm 16.5 in	355 mm 14 in	11.1 kg 24.47 lbs
ALCHBCL Always Chair on Cantilever Base	625 mm 24.5 in	595mm 23.5 in	780mm 30.5 in	470mm 18 in	415 mm 16.5 in	355 mm 14 in	11.3 kg 24.91 lbs
ALCHBWD Always Chair on Wooden Base	625 mm	595 mm	780 mm	470 mm	415 mm	355 mm	9.68 kg
	24.5 in	23.5 in	30.5 in	18 in	16.5 in	14 in	21.34 lbs
ALBSST4 Always Barstool on 4 Leg Base	630 mm	600 mm	1065 mm	755mm	415 mm	355 mm	14.67 kg
	25 in	23.5 in	42 in	30 in	16.5 in	14 in	32.34 lbs
ALCHSST4 Always Counter Height Stool on 4 Leg Base	630 mm	600 mm	965 mm	655 mm	415 mm	355 mm	14.32 kg
	25 in	23.5 in	38 in	26 in	16.5 in	14 in	31.57 lbs



# **Always** 4 and 5 Star Technical Specifications



Product Code and Description All dimensions quoted are rounded to the nearest 5mm or nearest 1/2 inch	A Overall Width	B Overall Depth	C Overall Height	D Seat Height	E Seat Width	F Height from Seat to Top	G Weight
7 ALCHB4S	625 mm	595 mm	780 mm	470mm	415 mm	355 mm	12.4 kg
Always 4 Star Base	24.5 in	23.5 in	30.5 in	18 in	16.5 in	14 in	27.3 lbs
8 ALCHB5S	635 mm	595 mm	780 mm	470 mm	415 mm	355 mm	12.6 kg
Always 5 Star Base	25 in	23.5 in	30.5 in	18 in	16.5 in	14 in	27.7 lbs
9 ALCHB5SL Always 5 Star Base with Gas Lift Mechanism	635 mm 25 in	595 mm 23.5 in	780 – 880 mm 30.5 – 34.5 in	470 – 570 mm 18 – 22.5 in	415 mm 16.5 in	355 mm 14 in	12.6 kg 27.7 lbs



### **Always** Chair Environmental Product Summary



#### **Environment Attributes**

- naughtone is FISP and ISO14001 certified
- naughtone is FSC® certified
- 9.68kg total weight
- 83.9% Recyclable (steel frame, base, foam, fixings and feet)
- 11.1% Reusable (plywood frame and base)
- 16.2% Recycled Content (steel frame, chip foam and fixings)
- Indoor Advantage™ Gold ANSI/BIFMA Furniture Emissions Standard (M7.1/X7.1-2011 R2016) and ANSI/BIFMA e-3-2014e (Credits 7.6.1, 7.6.2, 7.6.3)
- Health Product Declarations (HPD) reports available

These attributes can help you to achieve criteria towards LEED, BREEAM, Ska and WELL building certifications





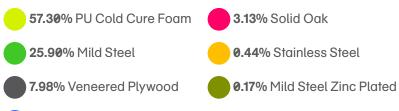




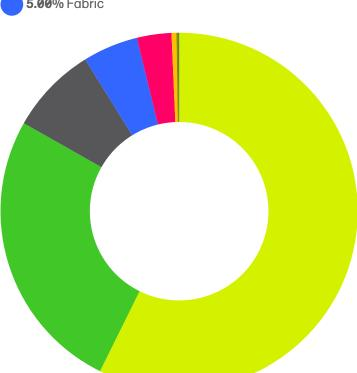


### **Always** Chair Environmental Product Summary

### **Material Percentage Split**

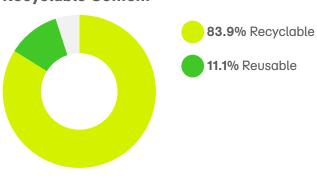






### **Recyclable Content**

16.2%



**Post Consumer Recycled Content** 

#### **Product Specific Design Statement**

Always chair is available with 4 different base options but for this document we have used:

### Always Chair on Wooden Base

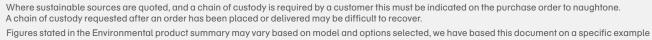
The Always chair body has an internal steel frame for structure and a secure connection to the base, and is topped with a moulded foam shape. The shell is then meticulously upholstered to ensure the cover will remain neatly tailored to the product.

The wooden base is constructed with CNC cut high quality solid oak, which is sealed with spray matt lacquer. The Always seat and base are assembled together by hand using minimal fixings and can be easily disassembled if necessary.

#### **CSR Statement**

naughtone has always considered the environment throughout our design and manufacturing process. We understand that as we continue to grow, so does our potential impact on our surroundings. As most of our raw materials are simple, we have great control over their sources, and are proud be able to offer FSC®certified upholstered products and use recycled metals in our table ranges. The addition of our North American manufacturing provision also helps to keep manufacturing miles to a minimum, as our market continues to grow in the USA. Finally, naughtone offers a 'bring back' programme, where the client is able to return the product to our factory, where we will be happy to breakdown and recycle the parts for you.





when produced in the United Kingdom. Recycled content calculations are taken from supplier information and industry averages, material variables are likely to affect the figures which may result in higher or lower percentages

This document will be reviewed and updated periodically and is subject to change without notice

### **Always** 5 Star Environmental Product Summary



#### **Environment Attributes**

- naughtone is FISP and ISO14001 certified
- naughtone is FSC® certified
- 12.6kg total weight
- 84.1% **Recyclable** (steel frame, base, foam, fixings and feet)
- 4.1% Reusable (plywood frame and base)
- 36.5% Recycled Content (steel frame, chip foam and fixings)
- Indoor Advantage™ Gold ANSI/BIFMA Furniture Emissions Standard (M7.1/X7.1-2011 R2016) and ANSI/BIFMA e-3-2014e (Credits 7.6.1, 7.6.2, 7.6.3)
- Health Product Declarations (HPD) reports available

These attributes can help you to achieve criteria towards LEED, BREEAM, Ska and WELL building certifications







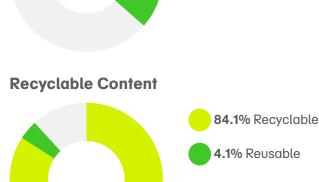


### **Always** 5 Star Environmental Product Summary

# **Material Percentage Split 1.64**% Nylon **40.49**% Aluminium 26.16% Mild Steel **0.27**% Mild Steel Zinc Plated **15.39%** CMHR Foam 0.15% Stainless Steel **11.77%** Fabric 0.02% Polypropylene 4.12% Beech Plywood

# **Post Consumer Recycled Content**

36.5%



### **Product Specific Design Statement**

Always chair is available with 4 different base options but for this document we have used:

### Always Chair on 5 Star Base with Gas Lift

The Always chair body has an internal steel frame for structure and a secure connection to the base, and is topped with a moulded foam shape. The shell is then meticulously upholstered to ensure the cover will remain neatly tailored to the product.

The Always 5 star base and top plate are made from cast aluminium and are available in a polyester powder coated finish. The hard wearing castors can be easily removed for recycling.

The seat and base are assembled together by hand using minimal fixings and can be easily disassembled if necessary.

#### **CSR Statement**

naughtone has always considered the environment throughout our design and manufacturing process. We understand that as we continue to grow, so does our potential impact on our surroundings. As most of our raw materials are simple, we have great control over their sources, and are proud be able to offer FSC®certified upholstered products and use recycled metals in our table ranges. The addition of our North American manufacturing provision also helps to keep manufacturing miles to a minimum, as our market continues to grow in the USA. Finally, naughtone offers a 'bring back' programme, where the client is able to return the product to our factory, where we will be happy to breakdown and recycle the parts for you.









Where sustainable sources are quoted, and a chain of custody is required by a customer this must be indicated on the purchase order to naughtone A chain of custody requested after an order has been placed or delivered may be difficult to recover

Figures stated in the Environmental product summary may vary based on model and options selected, we have based this document on a specific example when produced in the United Kingdom. Recycled content calculations are taken from supplier information and industry averages, material variables are likely to affect the figures which may result in higher or lower percentages

This document will be reviewed and updated periodically and is subject to change without notice



## 1 Design

Every aspect of the naughtone product ranges has been designed with the environment considered, from ethical material choice and production efficacy to storage efficiency and ease of disassembly.

Dense foam sets and resilient fabrics are selected for their longevity and effectiveness across sectors. Durable high quality finishes such as powder coated bases in a range of colours allow clients the freedom of finish options. Finish samples are available allowing clients to make informed decisions and retain to add to their finish libraries for future reference.



Local supply of raw materials is employed for the production of our products when possible, procured from suppliers that are quality inspected for extraction methods and meet the highest environmental standards.

### 3 Production

As many of our products are assembled by hand the energy expenditure wasted from machinery during the production process is kept to a minimum.

All fabrics are cut to ensure optimum efficiency with fabric usage and reduced waste consumption per unit.

All production sites have recycling facilities for any excess product that cannot be used elsewhere, which is then managed by a professional third party.

### 4 Distribution

Distribution of naughtone products generally occurs directly between the manufacturing site to the client. Production is localised when possible to the US or UK regions, reducing the carbon footprint and miles travelled for each product.

Many items are flat packed for delivery or shipped disassembled with efficient, minimised packaging; optimizing the transportation vessel space.

### 5 Usage

naughtone products do not require energy or water to function, thus no environmental exchange takes place and no waste is generated during the life of the product.

The only foreseeable need is the cleaning of the product for general maintenance. This includes regular vacuuming to remove dirt and dust particles on upholstery items, and using a dry or damp cloth to wipe non-upholstery items.

This is recommended for all products utilised under conditions of normal wear and is expected to have negligible environmental impacts.

### 6 End of Life

Although our products are durable and demonstrate timeless design, naughtone products are manufactured in such a way that they can be easily disassembled at the end of life and most of the componentry can be either recycled or re-used as applicable.

As a company we are also happy to accept the return of products, to help re-home or recycle furniture or components at the end of the products useful life.

## naughtone

Useful Beautiful Furniture **British Designed** Since 2005

### **UK Showroom**

6 Bakers Yard Clerkenwell London EC1R3DD T:+44(0)2038922788

#### **US Showroom**

Suite 11-88 222 Merchandise Mart Plaza Floor 11 Chicago IL60654

### naughtone HQ

Knaresborough Tech Park Manse Lane Knaresborough HG58LF

T:+44(0)1423816500 E:sales@naughtone.com

www.naughtone.com